

# Beads-on-Leads (2743007112)



Part Number: 2743007112

43 BEAD ON LEAD

Explanation of Part Numbers:

- Digits 1 & 2 = Product Class
- Digits 3 & 4 = Material Grade
- Last digit 1 = Bulk Packed 2 = Taped and Reeled

## Ferrite suppression beads are supplied assembled on tinned copper wire for automated circuit board assembly.

– Wires are oxygen free high conductivity copper with 100% matter tin plating over a nickel undercoating. The resistance of the wire is 3.5 mOhm for the 22 AWG and 2.2 mOhm for the 20 AWG wire.

#### **Recommended Soldering Profile**

#### Packaging Options:

- Beads-on-leads can be supplied bulk packed. The last digit of bulk packed parts is a "1". Parts with a "2" as the last digit of the part number are supplied taped and reeled per IEC 60286-1 and EIA RS-296-F standards. Taped and reeled parts are supplied 4500 pieces on a 14" reel. Taping details: Component pitch 5 mm. Inside tape spacing 52.5 mm. Tape width 6 mm.

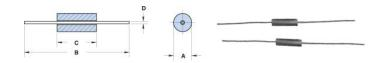
– Our "Bead-on-Lead Suppression Kit" (part number 0199000028) is available for prototype evaluation.

For any bead-on lead requirement not listed here, feel free to contact our customer service group for availability and pricing.

#### Catalog Drawing <u>3D Model</u>

<u>Weight:</u> 0.6 (g)

Dim	mm	mm tol	nominal inch	inch misc.	Reel Information				
А	3.5	±0.25	0.138	_	Таре	Pitch	Parts 7"	Parts	Parts 14
В	62	±1.50	2.44	_	Width	mm		13" Reel	Reel
С	9.5	±0.30	0.374		mm	<u> </u>			
D	0.65		0	22 AWG	6	5	_	_	4500



#### Chart Legend

+ Test frequency

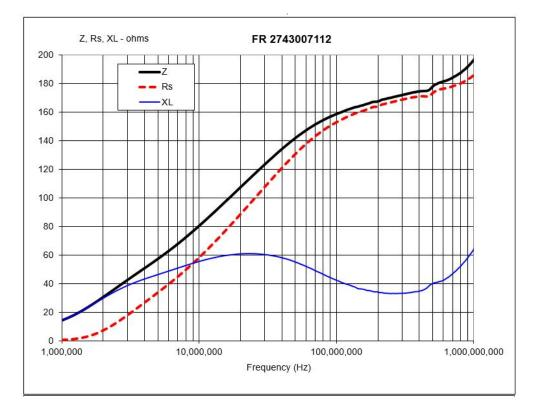
Typical Impedance ( $\Omega$ )				
10 MHz	81			
$25 \text{ MHz}^+$	117			
$100 \text{ MHz}^+$	158			
250 MHz	170			

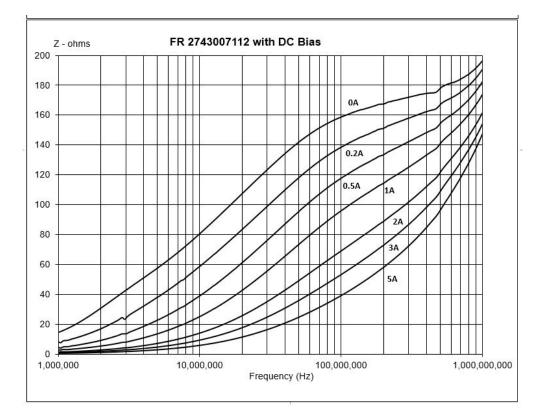
Beads-on-leads are controlled for impedances only. Minimum impedance values are specified for the + marked frequencies. The minimum impedance is typically the listed impedance less 20%.

#### **Catalog Drawing**

The impedance of the 73 & 43 beads-on-leads are measure on the E4990A Impedance Analyzer. The 61 beads-on-leads are tested for impedance on the E4991A / HP4291B Impedance Analyzer.

Typical Impendance ( $\Omega$ )				
10 MHz	61			
$25 \text{ MHz}^+$	96			
$100 \text{ MHz}^+$	150			
250 MHz	143			





### CSV Download

Fair-Rite Products Corp.	One Commercial Row, Wallkill, New York 12589-0288	
888-324-7748 • 845-895-2055 •	Fax: 845-895-2629 • ferrites@fair-rite.com • www.fair-rite.com	