Chip Beads (2504021007Y0)



Part Number: 2504021007Y0

MULTI-LAYER CHIP BEAD



Fair-Rite offers a broad selection of cost effective multi-layer chip beads to suppress conducted EMI signals. Chip beads can be used in an array of devices such as cellular phones, computers, laptops, pagers, etc. The small package sizes accommodate automated placements and allow for a dense packaging of circuit boards.

Chip Beads are available in standard, high and GHz signal speeds.

Packaging Options:

- \square All multi-layer chip beads are supplied taped and reeled, if required bulk packed chip beads can be provided.

The suggested land patterns are in accordance to the latest revision of IPC-7351.


Weight: 0.002 (g)

Package Size: 0402 (1005)

Dim	mm	mm tol	nominal inch	inch misc.
A	0.5	±0.05	0.02	
В	0.5	±0.05	0.02	_
С	1	±0.05	0.04	_
D	0.25	±0.15	0.01	_

Reel Information							
Tape Width mm	Pitch mm	_ 02 00 /	Parts 13" Reel	Parts 14" Reel			
8	4	10000		_			

Land Patterns						
V	W	X	Y	Z		
0.40	1.30	0.70	0.90			
(0.016")	(0.051")	(0.028")	(0.035")	-		



			С	٥	Wt. (g)	Land Patterns			Reel Information				
						٧	(ref)	×	Y	Tape Width mm	Pitch mm	Parts 7 Reel	Parts 13* Reel
0402 (1005)	0.5±0.05 0.020	0.5±0.05 0.020	1.0±0.05 0.040	0.25±0.15 0.010	0.002	0.40 0.016	1.30 0.051	0.70 0.028	0.90 0.035	8	4	10000	-
0603 (1608)	0.8±0.15 0.031	0.8±0.15 0.031	1.6±0.15 0.063	0.4±0.2 0.016	0.006	0.60 0.024	1.70 0.067	1.00	1.10 0.043	8	4	4000	1000
0805 (2012)	0.9±0.2 0.035	1.25±0.2 0.049	2.0±0.2 0.079	0.5±0.3 0.020	0.01	0.60 0.024	1.90 0.075	1.50	1.30 0.051	8	4	4000	1000
1206 (3216)	1.1±0.2 0.043	1.6±0.2 0.063	3.2±0.2 0.126	0.7±0.3 0.028	0.03	1.20 0.047	2.80 0.110	1.80 0.071	1.60 0.063	8	4	3000	1000
1806 (4516)	1.6±0.2 0.063	1.6±0.2 0.063	4.5±0.2 0.177	0.7±0.3 0.028	0.06	2.00 0.079	3.90 0.154	1.80 0.071	1.90 0.075	12	8	2000	1000
1812 (4532)	1.5±0.2 0.059	3.2±0.2 0.126	4.5±0.2 0.177	0.7±0.3 0.028	0.09	2.00 0.079	3.90 0.154	3.40 0.134	1.90	12	8	1000	5000

Chart Legend

+ Test frequency

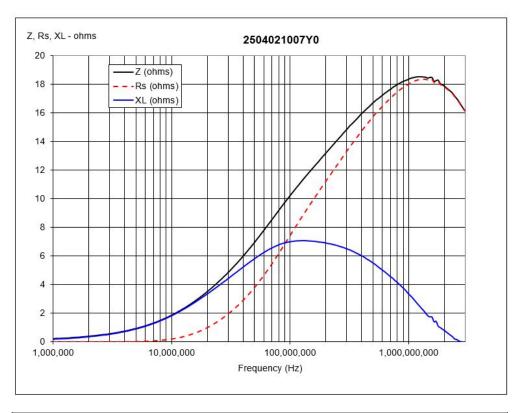
Typical Impedance (Ω					
50 MHz	6.9				
100 MHz ⁺	10 ±25%				
500 MHz	16				
1000 MHz ⁺	-				

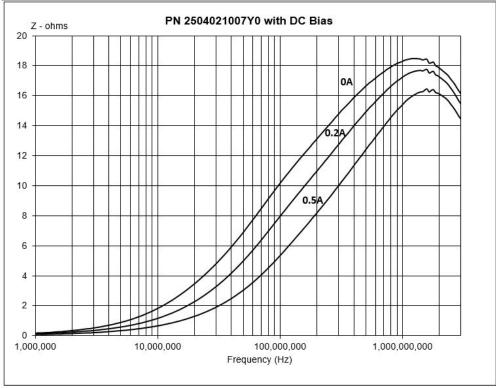
Electrical Properties			
Max DCR (Ω)	0.05		
Max Current (mA)	500		

The impedance values listed are typical values. The nominal impedance with a +/-25% tolerance is specified for the + marked 100 MHz. Chip beads are measured for impedance on the HP 4291A and fixture HP 16192A.

Chip beads are 100% tested for impedance and dc resistance.

Typical Impe	ndance (Ω)		
50 MHz	8		
100 MHz ⁺	10 ±25%		
500 MHz	13		
1000 MHz ⁺	_		





CSV Download