

# Round Cable Snap-It<sup>™</sup> (0444164181)



Part Number: 0444164181

44 ROUND CABLE CORE ASSEMBLY

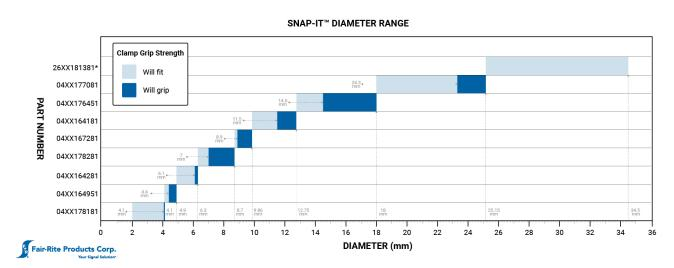
Explanation of Part Numbers: - Digits 1 & 2 = Product Class Digits 2 & 4 = Material Cred

- Digits 3 & 4 = Material Grade

Round cable snap-it<sup>™</sup> can easily accommodate round cables or bundled wires with diameters from 2.5 mm (0.100) to 25.4 mm (1.000). These assemblies are available in four ferrite material classes to suppress differential or common-mode conducted EMI from 1 MHz into the GHz region. The polypropylene cases are meeting the RoHS restrictions of hazardous substances and have a flammability rating of UL 94 V-0.

Many of the snap-it<sup>™</sup> parts have round core equivalents. See Round Cable EMI Suppression Cores.

Round Cable Snap-It<sup>m</sup> Kits are available for each of the four suppression materials. 31 Snap-It<sup>m</sup> Kit (0199000030), 43 Snap-It<sup>m</sup> Kit (0199000031), 46 Core and Snap-It<sup>m</sup> Kit (0199000032) and 61 Snap-It<sup>m</sup> Kit (0199000033).



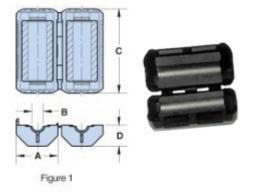
# <u>Catalog Drawing</u> <u>3D Model</u>

The B dimension is the core inside diameter.

Weight: 61 (g)

Dim	mm	mm tol	nominal inch	inch misc.
А	30.00	+/- 1.5	1.180=1	_
В	12.75	_	0.502 min	
С	39.5	+/- 2.0	1.555	_
D	15.50	+/75	0.61	_

Cable Information					
Max Diameter	Max Dimension	Solid Equivalent	Flat Cable Cores		
12.7 0.5	_	2643102002	-		



### **Chart Legend**

+ Test frequency

•For solid cable cores, see Round Cable EMI Suppression Cores

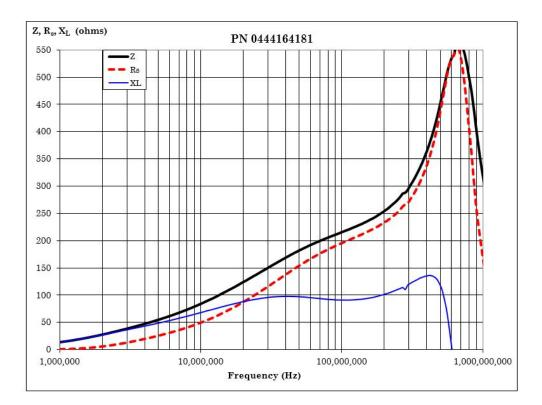
Typical Impedance ( $\Omega$ )				
10 MHz	83			
$25 \text{ MHz}^+$	137			
$100 \text{ MHz}^+$	215			
250 MHz	275			

Round cable snap-it<sup>m</sup> assemblies are controlled for impedances only. Minimum impedance values are specified for the + marked frequencies. The minimum impedance is typically the listed impedance less 20%.

### **Catalog Drawing**

Single turn impedance tests for 31, 43 and 46 material cores are performed on the E4991A/HP4291B Impedance Analyzer. The 61 material parts are tested on the E4991A / HP4291B Impedance Analyzer and 75 material parts are tested on the E4990A Impedance Analyzer. Cores are tested with the shortest practical wire length.

Typical Impendance (Ω)		
10 MHz	76	
$25 \text{ MHz}^+$	138	
$100 \text{ MHz}^+$	230	
250 MHz	280	



## CSV Download

Fair-Rite Products Corp.One Commercial Row, Wallkill, New York 12589-0288888-324-7748845-895-2055Fax: 845-895-2629ferrites@fair-rite.com